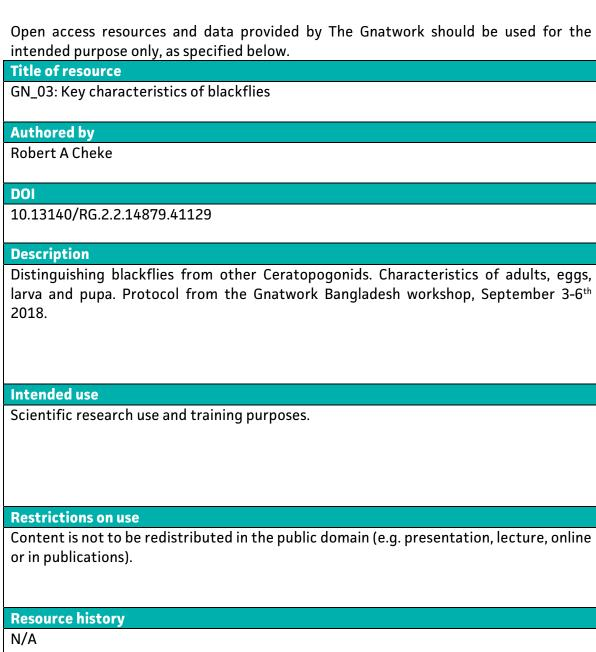


The Gnatwork

Intended use of resource / data

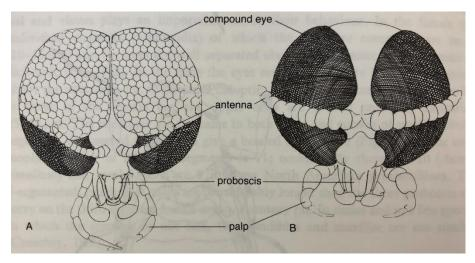




GN_03: Key characteristics of blackflies

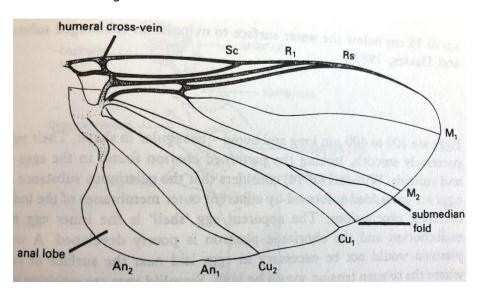
Adult blackfly characteristics

- 1. Generally small (≤ 4 mm)
- 2. Stocky
- 3. Hump-backed
- 4. Short antennae



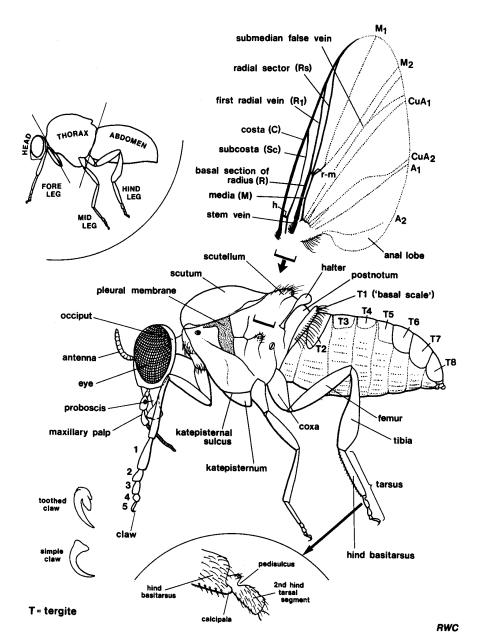
Front view of the heads of (A) male and (B) female *Simulium* Source: Kettle (1995)

- 5. Ocelli absent
- 6. Wings broad at base, narrowing distally, anterior veins (costa, sub-costa and radius) heavy and remaining veins weak



Wing of female Simulium Source: Kettle (1995)





Basic morphology of adult female Simulium Source: Crosskey (1990)

Blackfly egg characteristics

- 1. Imperfectly ovoid, sub-triangular, in shape without floats
- 2. Shell surface smooth, micropyle at narrower end
- 3. Length 0.1 0.5 mm



Blackfly larva characteristics

- 1. Elongate and wormy with two pseudopods (prolegs), one mid-ventral on thorax other terminal on abdomen each with circlet
- 2. Head prognathous with pairs of cephalic fans, mandibles, and maxillae
- 3. Later instars with visible histoblasts (developing pupal gills), wing buds and leg buds
- 4. Abdomen feebly segmented
- 5. Trilobed rectal organ
- 6. Mature larvae 3.5 12 mm long

Blackfly pupa characteristics

- 1. Sheathed in cocoon, open at head end
- 2. Head flexed beneath thorax, face horizontal
- 3. Thorax convex dorsally, flattened ventrally with pair of pupal gills rooted antero-dorsally and usually with many branches
- 4. Abdomen elongate with 9 segments and has onchotaxy of hooks or tubercles on at least some of mid-segments
- 5. Length 2 7 mm

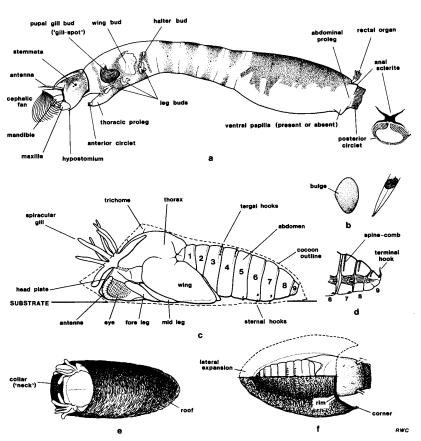


Figure 6.1 Basic morphology of the immature stages of Simuliidae: (a) mature larva in left side view (with apex of the abdomen in dorsal view); (b) egg, showing typical bulged shape (with small group of layered eggs on leaf tip); (c) pupa in left side view with outline of cocoon shown by pecked line (drawn from *Simulium lineatum*); (d) tip of pupal abdomen of *Prosimulium*, showing long terminal hooks; (e) cocoon of shoe-shaped type, dorsal view (collar present); (f) cocoon of slipper-shaped type, dorsal view (collar absent).

Source: Crosskey (1990)